UI Online

Filing a New Unemployment Claim

How to File a New Unemployment Claim



To File a New Unemployment Claim in UI Online:

- Turn on the computer
- Access the internet
- On the address bar type, <u>www.mass.gov/dua</u> <enter>

Note:	Recommended	Web	Browsers are
-------	-------------	-----	---------------------

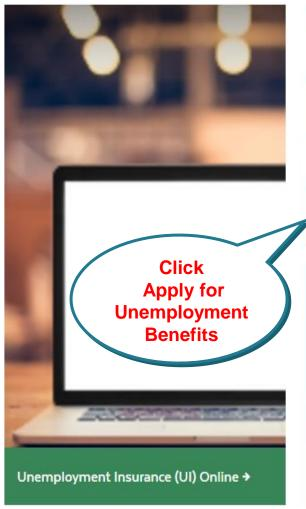
Desktop Browser	Windows® 7 and higher	Mac® OS X 10.x
<u>Microsoft®</u>	Internet Explorer 9.x or higher	Microsoft EdgeNot Supported
Mozilla Firefox	Versions 35 or higher	Versions 35 or higher
Apple® Safari	Not Supported	

Google® Chrome Versions 35 or higher Versions 35 or higher

Click "Apply for Unemployment Benefits"



Department of Unemployment Assistance











Click "Apply for Unemployment Benefits Online"



Apply for unemployment benefits

Have you lost your job? You may qualify for temporary income to support you while you look for a new one.

B

You should apply for unemployment benefits during your first week of total or partial unemployment. Most claims are processed within 21-28 days after filing. It may take longer if there is an issue with your claim.

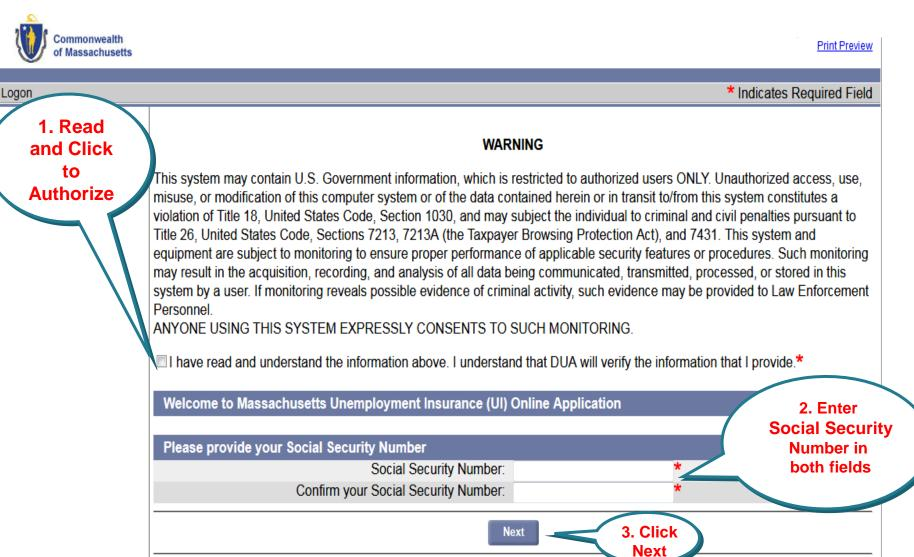
Check Eligibility and then click Apply for Unemployment Benefits Online

Apply for unemployment benefits online >

Check eligibility →

Read the Warning Statement





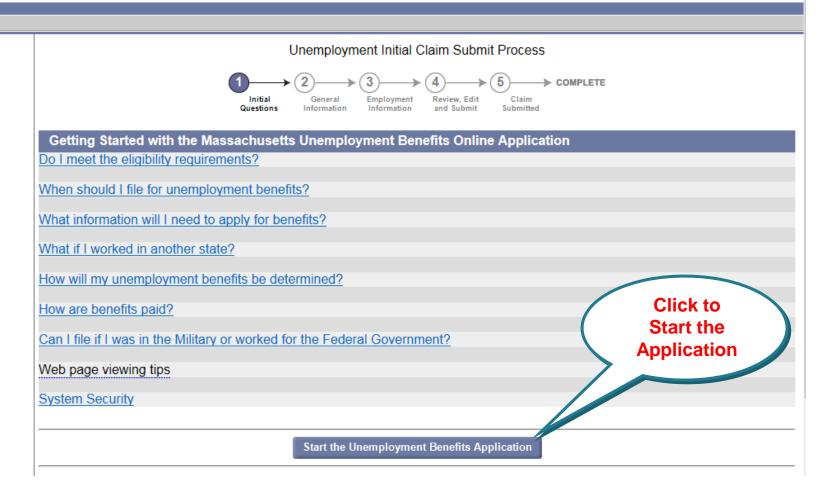
Start the Unemployment Benefits Application





Print Preview

Logon



Read Checklist and Click Next



1. Read the Information Checklist

Unemployment Initial Claim Submit Process



Information Checklist

Information you will need to supply in order to apply for unemployment benefits:

- Your Social Security Number
- · If you are not a citizen of the United States, your alien registration number
- · Your residential address
- Your mailing address
- · Your telephone number
- · Your birth date
- · Your employment history (most recent 15 months)which includes:
 - The names of all your employers
 - Employer addresses
 - Employer phone numbers
 - Reasons for separation from your employers
 - Employment start and end dates
 - Recall dates
- · The social security numbers and dates of birth for your dependents
- · Your union name and local number (if you are a member of a union)
- If you were in the Military you will need information from your DD-214 Member 4 (not mandatory to apply)
- If you were a Federal Employee, you will need information from your SF8 (not mandatory to apply)
- Your e-mail address (optional)
- If you want to use direct deposit you will need your bank account number and bank routing number

Select Print if you would like to see this list in a printer-friendly window.

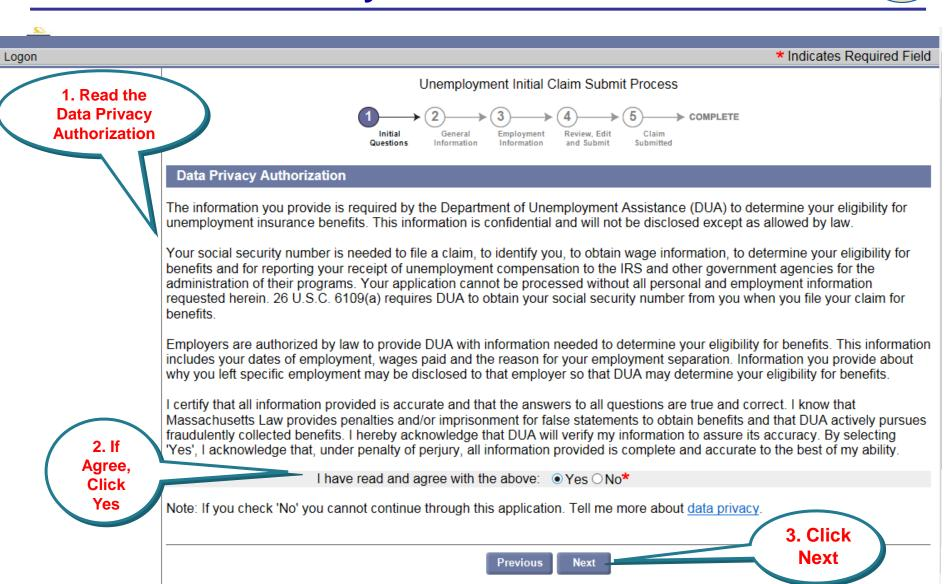
2. Click Next

Previous

Next



Read the Data Privacy Authorization Statement

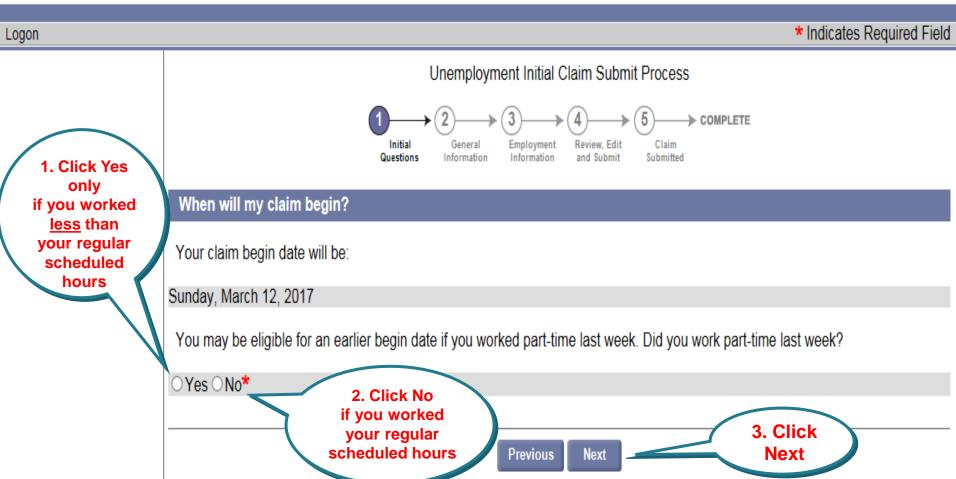


Did you work part-time last week?





Print Preview

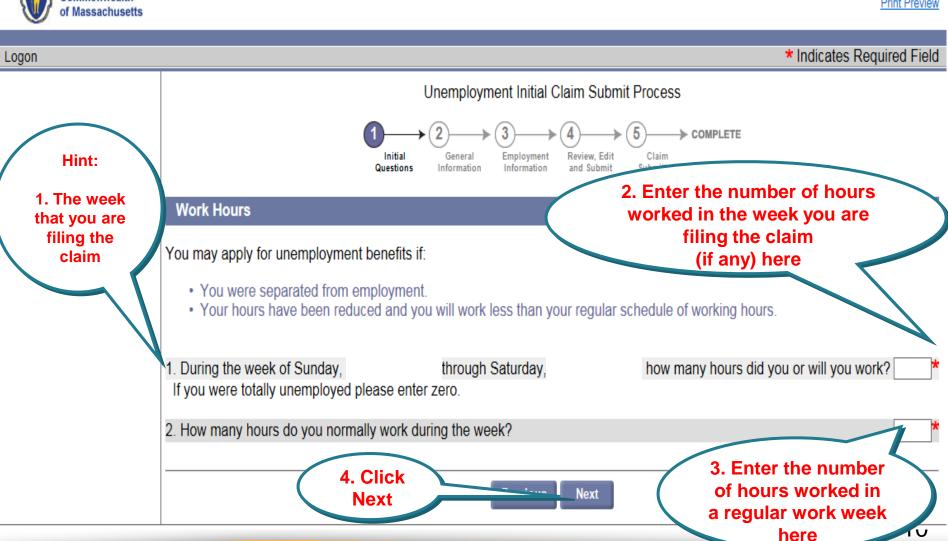


Hours Worked





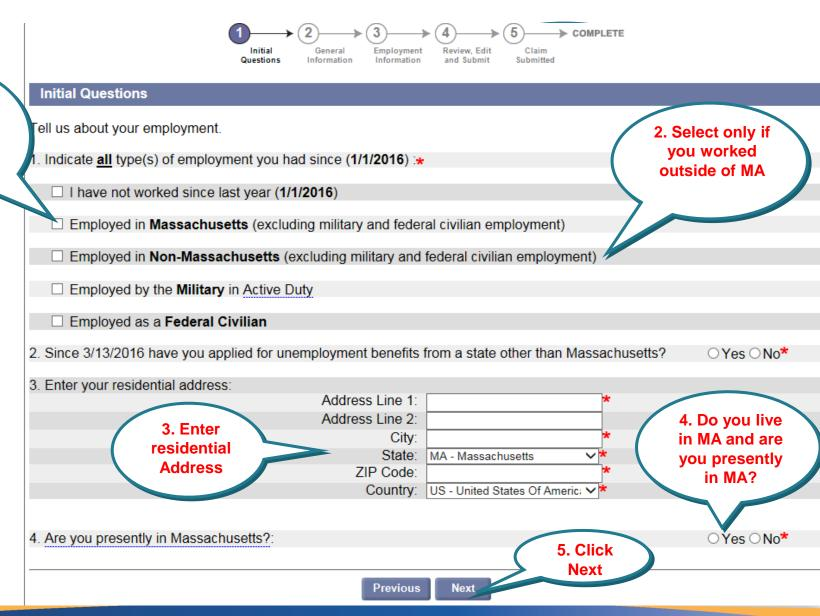
Print Preview



Initial Questions



1. Most
applicants will
have worked in
Massachusetts
and will click
here



Address Validation





Print Preview

Logon

Unemployment Initial Claim Submit Process



1. Click the zip+4 code with your address

Address Validation - Residential

he address you entered is verified to ensure that the U.S. Post Office can deliver mail to that address. For faster mailing, we also dd the zip+4code. Please select the most accurate mailing address below.

Possible Matches

 19 Staniford St Boston, MA 02114-2502

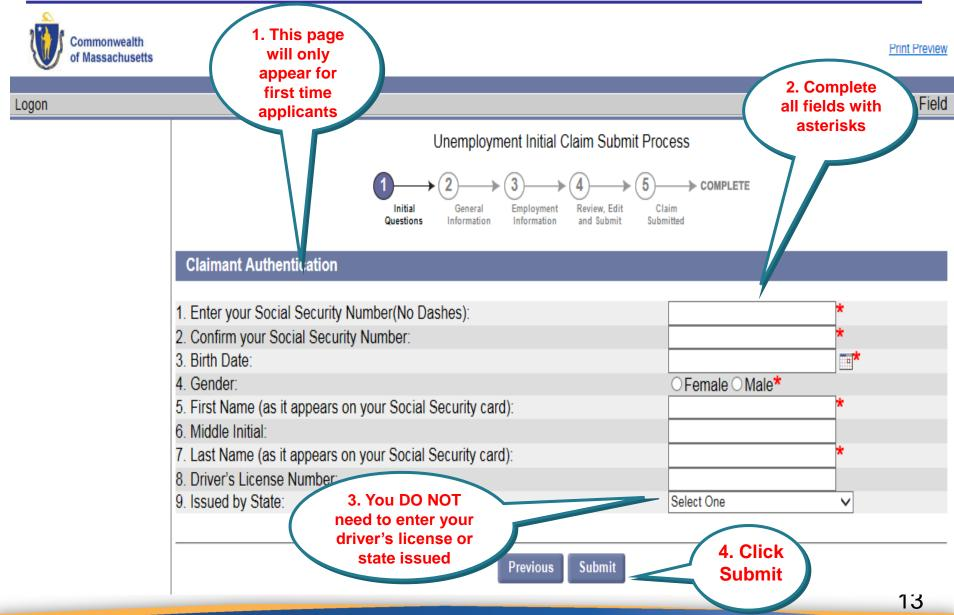
Provided Address

 19 Staniford Street Boston, MA 02114

Previous Next Next

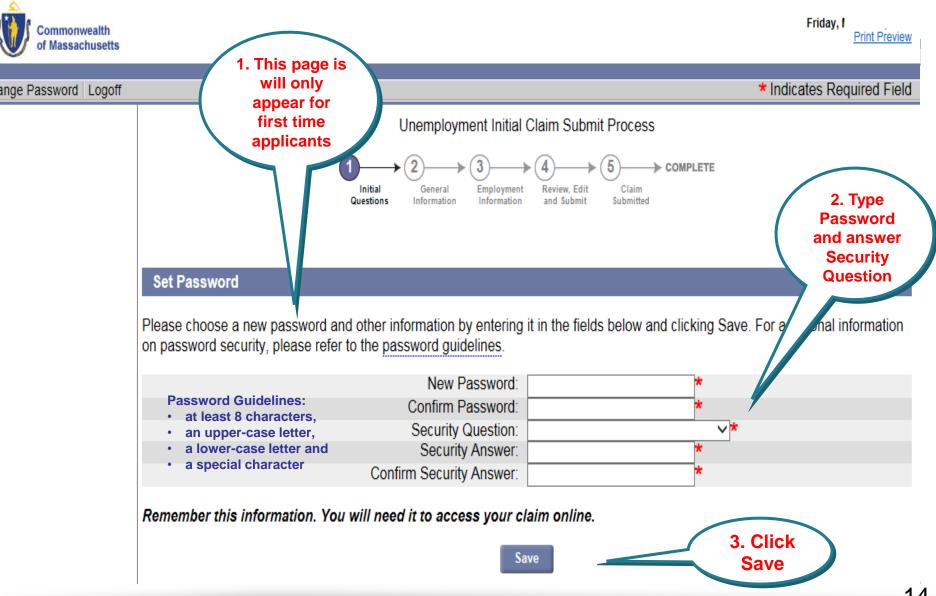
Enter Claimant Information





Set New Password and Security Question



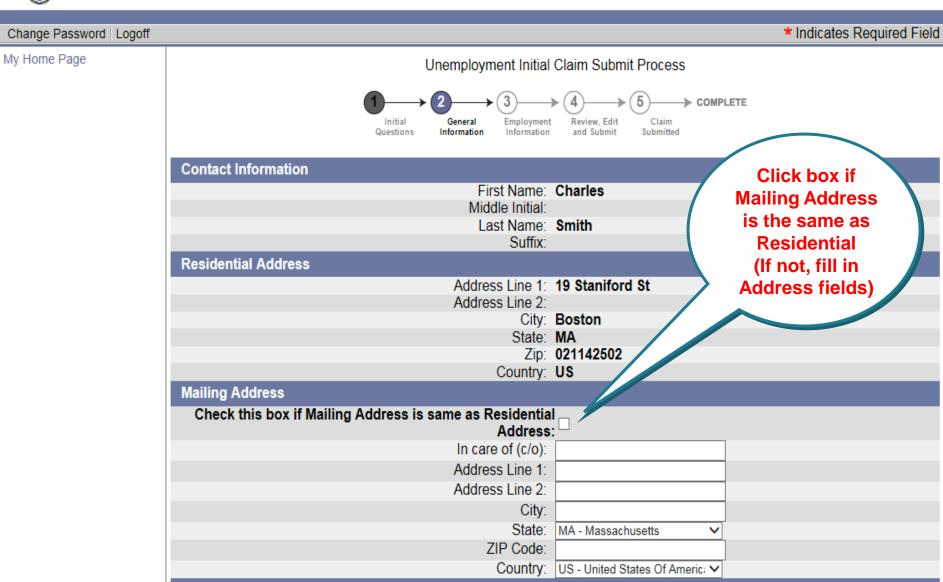


Mailing Address





Print Preview



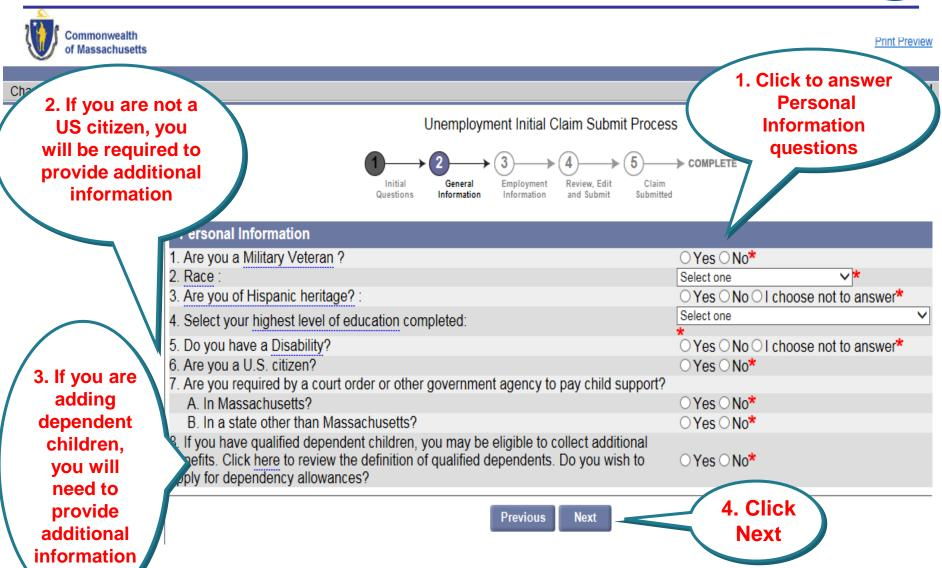
Address, Telephone numbers, Correspondence Method, and Language



	,		
Mailing Address			
Check this box if Mailing Addre			
	Address		
	In care of (c/o):		
	Address Line 1:		1. Type Home
	Address Line 2:		phone and Cell
	City:		number (if you only have a cell
	State:	MA - Massachusetts	phone it can be
	ZIP Code:		put in both fields
	Country:	US - United States Of Americ: V	
Telephone Number			
	Home:		
2 Obsesse	Cell:		
3. Choose	Other:		2. Type email
Electronic for	International:		address in both
faster	Enter email address:		fields if
processing	Re-enter email address:		Correspondence
	Re-enter email address.		preference is
Correspondence Preference			Electronic
	51		Electronic
Choosing electronic correspondence	will ensure that be stits are	processed and paid faster.	
How would you like to receive your co	orrespondence?	○ Electronic ○ US Mail*	
Note: If you select electronic correspo	andoneo vou must provido a	an amail addrace	
Note. If you select electronic correspo	indefice you must provide a	in email address.	4. Is English
Primary Language			your primary
1 mary Language			language?
DUA will make best efforts to provide	you with services in your pr	rimary language	Click Yes or No
2 c mano post onorto to provido	you man sorvices in your pr	mary language.	CHOK 100 01 140
Is English your primary language?		○Yes ○No*	

Personal Information





Work Information





Friday, March 17, 2017 Print Preview

* Indicates Required Field Change Password Logoff My Home Page Unemployment Initial Claim Submit Process COMPLETE Claim Questions and Submit Submitted 1. In most cases. **Work Information** applicants DO NOT have a 1. Are you a union member who is currently seeking work ○Yes ○No* **DEFINITE** return exclusively through a union hiring hall or business agent? to work date 2. Have you been notified by an employer of a definite return to ○Yes ○No* work date? If Yes, enter your return to work date, and select means of ○ In Writing ○ Not in Writing notification: (mm/dd/yyyy) Are you customarily laid off and do you later return to work with ○Yes ○ No* the same or different employer in your industry and/or your 2. Click occupation? **Next Previous** Next

Job Title





Print Preview

Change Password Logoff

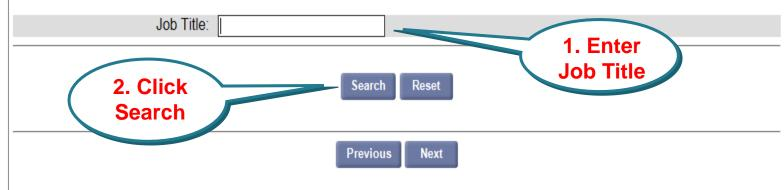
My Home Page

Unemployment Initial Claim Submit Process



Occupational Information

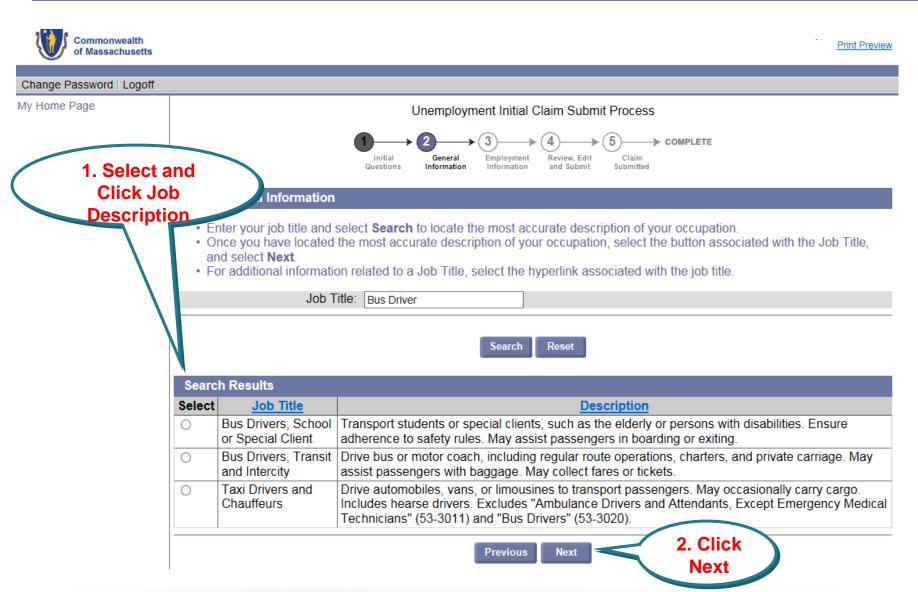
- Enter your job title and select Search to locate the most accurate description of your occupation.
- Once you have located the most accurate description of your occupation, select the button associated with the Job Title, and select Next.
- For additional information related to a Job Title, select the hyperlink associated with the job title.



Note: Click on a different page number for additional job title options.

Select Job Description



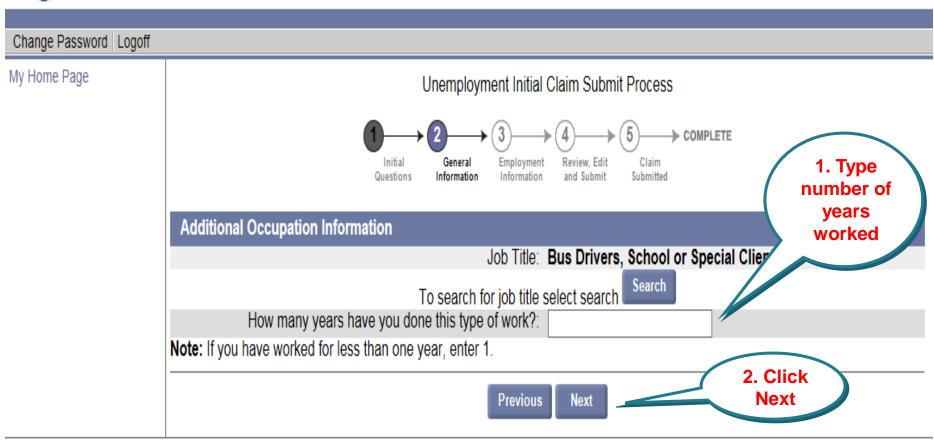


Number of Years Worked





Print Preview



Tax Withholding Options





Print Preview

Change Password Logoff

My Home Page

1. Choose and click
Tax
Withholding
Options

Unemployment Initial Claim Submit Process



Tax Withholding Options

Unemployment benefits are taxable income under both federal and Massachusetts law. You may be required to make quarterly estimated payments to federal and state income tax. I authorize the Department of Unemployment Assistance to do the following regarding income taxes withholding:

- O Withhold Federal income tax at the rate of 10%; or
- O Withhold State income tax at the rate of 5.1 ; or
- O Withhold Both Federal income tax at the rate of 10% and Massachusetts state income tax at the rate of 5.1 —, for a combined rate of 15.1
- OI choose not to have any income tax withheld from my benefits

Note: You may change your income tax withholding choice at any time.

2. Click Submit

Previous

Submit

Choose Debit Card or Direct Deposit





Print Preview

Change Password Logoff

My Home Page

Unemployment Initial Claim Submit Process



Payment Options

All unemployment Insurance payments are electronic

with the exception of your first payment which will be made by paper check. When an unemployment benefit payment is made, the payment is made by either a:

1. Direct deposit will ensure quicker processing

- Deposit made to an unemployment debit card; or
- Direct deposit to a personal checking or savings account. Deposits can only be made to banks in the U.S.

Your payments will be made to an unemployment debit card unless you select direct deposit and complete the information below or if there is a problem with your direct deposit information.

- I would like my benefits paid via a unemployment debit card
- I would like my benefits paid by **direct deposit** to a personal bank account

2. Click Submit

Previous

Submit

Update Employment



24



Friday, March 17, 2017 Print Preview

Change Password | Logoff

My Home Page

Additional and Complete Employment

Questions

A complete list of employment from 1/1/2016 to 3/17/2017 is needed to determine your eligibility and benefit amount.

Information

• If an employer is listed with a status of "Incomplete," select the "Update" button to review and complete the missing information.

Employment

Information

 If the list of employers has a status of "Complete" and reflects all the employment that you have had in the past year, select "Next."

Unemployment Initial Claim Submit Process

Review, Edit

and Submit

COMPLETE

use the drop down to add

them

Submitted

• If the list does not include all the employment that you have had in the past year, select the type of employment and the "Add" button below.

If you worked for the same employer in multiple states, please list your employment in each state as a separate employer.
 2. Click

• If

need to be updated

1. In most

cases the

employer

will auto

populate

and will

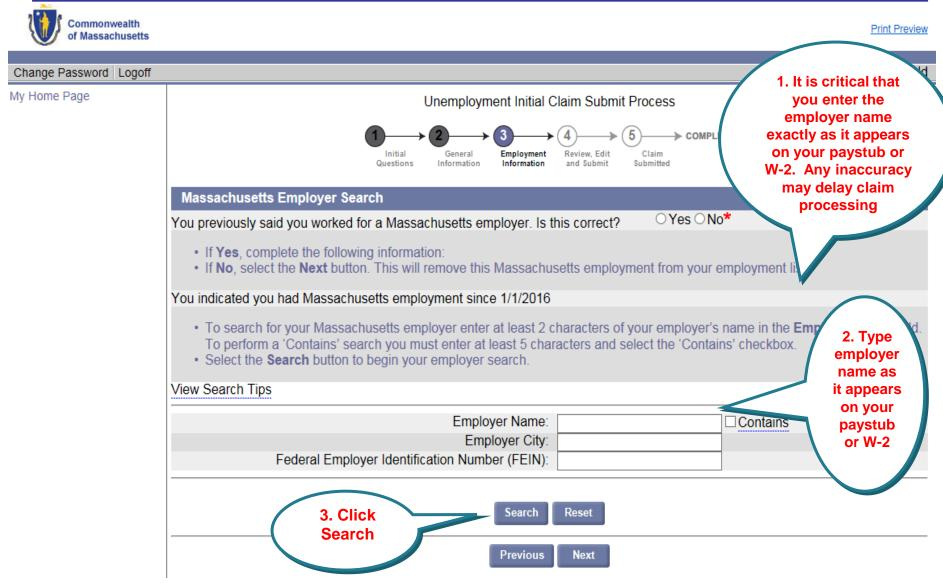
Employer Business Name Employer Legal Name Status **Update** Massachusetts Employment Update {UnKnown} Delete **INCOMPLETE Provide Additional Employers** 3. If your A complete list of employment from 1/1/2016 to 3/17/2017 is needed to determine your button below to employer add additional Employment. does not Employment Type: Select one Add appear automatically

Next

Previous

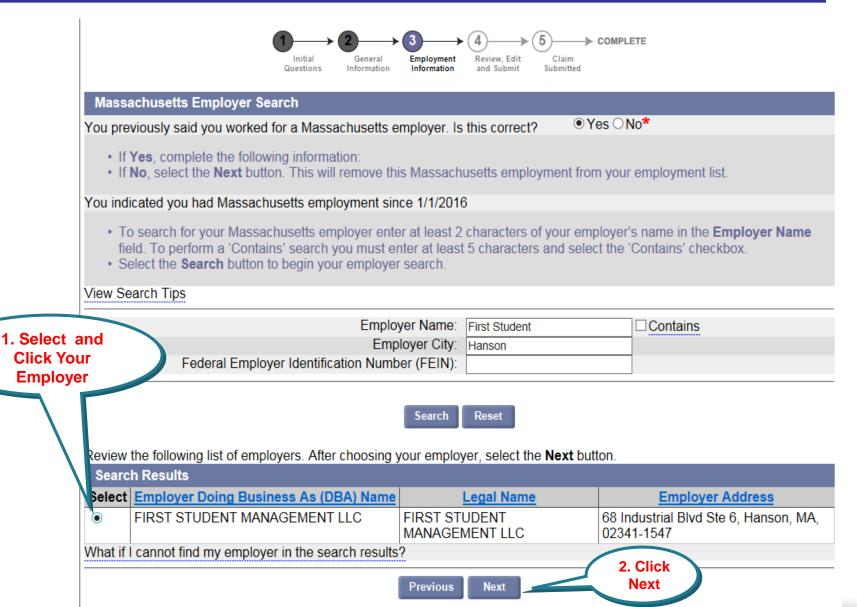
Type Employer Name and Search





Choose and Select your Employer





Answer Employer Questions



You selected you worked for: Massachusetts Employer Legal Name: Massachusetts Employer Doing Business As (DBA) Name:	FIRST STUDENT MANAGEMENT LLC FIRST STUDENT MANAGEMENT LLC
Employer Legal Address:	Employer Physical Location Address:
600 Vine St	68 Industrial Blvd Ste 6
Suite 1400	
Cincinnati Ohio	Hanson Massachusetts
45202-2400	02341-1547
	02041-1047
Most Recent Work Address	
Enter the physical location where you performed work for this en Address Line 1:	nployer, if different than the address listed above.
Address Line 2:	
City:	
State:	Massachusetts
ZIP Code:	
Phone:	ext:
*Did you work full time for this employer?	○Yes○No
Enter your total period of employment with this employer:	
Employment Start Date:	(mm/dd/yyyy) In most cases
Employment End Date:	(mm/dd/yyyy) these answers
★ Have you been separated from this employer more than once since 1/1/2016?	○Yes ○No will be no
★Are you considered working on-call for this employer?	○Yes○No
★Are you a member of a corporation or a shareholder of this company?	○Yes○No
*Are you a sole proprietor, a partner in a partnership, or do you work for a family member who owns/operates a sole proprietorship and/or partnership at this company?	○Yes○No
∗Are you a school Employee?	○Yes○No
★1. Are you paid by the city or town?	○ Yes ○ No
★2. Are you paid by a private employer?	Yes No

Select and Click Job Description





Print Preview

Change Password Logoff	Change Password Logoff								
My Home Page			Unemployment Initial Claim Submit Process						
			1 COMPLETE Initial General Information Information Review, Edit Submitted Claim Submitted						
	Occu	pational Information							
1. Select a Click Jol	and b	nce you have located lect Next .	select Search to locate the most accurate description of your occupation. the most accurate description of your occupation, select the button associated with the Job Title, on related to a Job Title, select the hyperlink associated with the job title.						
Description	on	Job T	itle: Bus Driver						
	Search Reset								
	Searc	h Results							
	Select		<u>Description</u>						
	0	Bus Drivers, School or Special Client	Transport students or special clients, such as the elderly or persons with disabilities. Ensure adherence to safety rules. May assist passengers in boarding or exiting.						
	0	Bus Drivers, Transit and Intercity	Drive bus or motor coach, including regular route operations, charters, and private carriage. May assist passengers with baggage. May collect fares or tickets.						
	Taxi Drivers and Chauffeurs Drive automobiles, vans, or limousines to transport passengers. May occasionally carry car Includes hearse drivers. Excludes "Ambulance Drivers and Attendants. Except Emergency Technicians" (53-3011) and "Bus Drivers" (53-3020). 2. Click								
			Previous Next Next						

Choose and Click Reason for Separation



	Occupational Information
	Enter your job title while working for the employer listed above:
	★Job Title: Bus Drivers, School or Special Client
	To enter your job title for this employer select search Search
	Reason For Separation from this employer
	Still Working: You are working "part-time" or "on-call". Layoff: Your employment ended due to: lack of work; temporary layoff; your position being eliminated; employer's business closed. Quit: You decided to leave your employment for reasons including: another job; moved; to avoid being fired; work related, personal, or medical reasons. Discharged: Your employer ended your employment for a reason other than a layoff. Leave of Absence: You and your employer have an agreement that you will take some time off work and you anticipate that you will return to work with this employer in the future. Suspension: Your employer will not allow you to work pending an investigation or as a disciplinary action. School Employee: You are on a semester/term break from school-related employment.
1. If your cla	. ! - !! V
filing is a	
result of th	
emergency ז	2 Click
Reason f	
Separatio	
io I AVOE	





Print Preview

Change Password Logoff

My Home Page

Unemployment Initial Claim Submit Process



Additional and Complete Employment

A complete list of employment from 1/1/2016 to 3/31/2017 is needed to determine your eligibility and benefit amount.

- If an employer is listed with a status of "Incomplete," select the "Update" button to review and complete the missing information.
- If the list of employers has a status of "Complete" and reflects all the employment that you have had in the past year, select
 "Next."
- If the list does not include all the employment that you have had in the past year, select the type of employment and the "Add" button below
- If you worked for the same employer in multiple states, please list your employment in each state as a separate employer.

1. When all the Employers are added and the status is complete, click next

Employer Business Name		Employer Legal Name	Status		
	Massachusetts Employment				
	FIRST STUDENT MANAGEMENT LLC	FIRST STUDENT MANAGEMENT LLC	COMPLETE	* Update	Delete

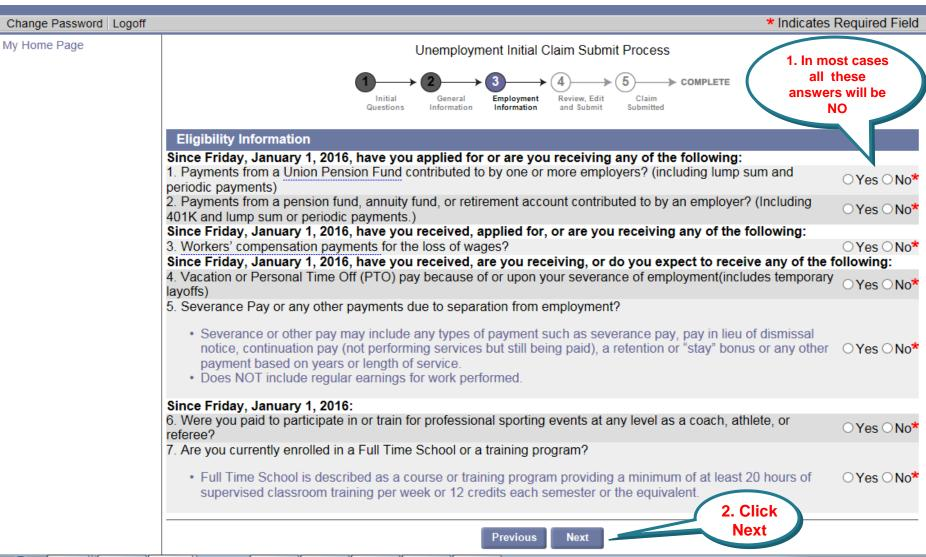
Provide Additional Employers

A complete list of employment from 1/1/2016 to 3/31/2017 is needed to determine your eligibility. Use the "Add" button below to add additional Employment.

Employment Type: Select one	Add	2. Click
	Previous	Next

Eligibility Questions



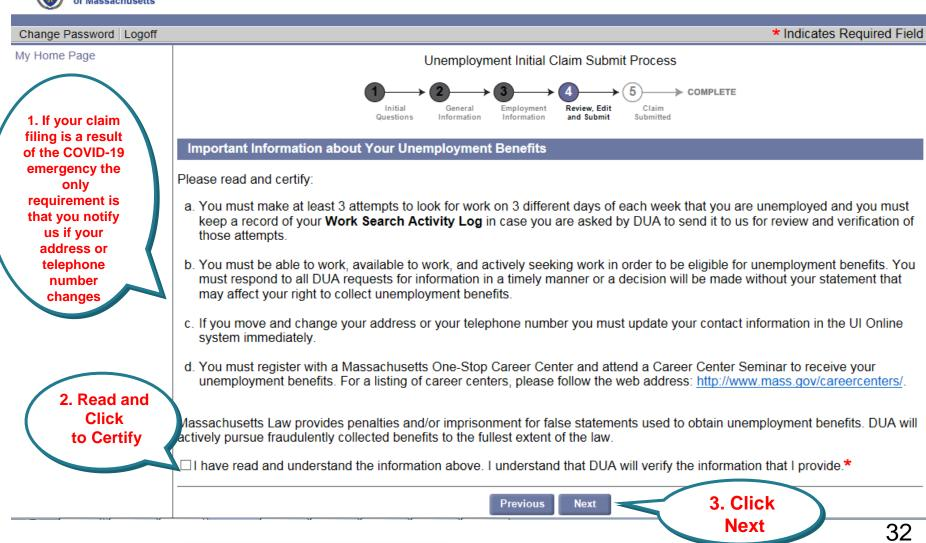


Work Search Activity Log





Print Preview



Review, Edit, and Submit Application

Questions





Print Preview

My Home Page

Unemployment Initial Claim Submit Process

1 → 2 → 3 → 4 → 5 → COMPLETE

Application Not Yet Complete

Your **application is not yet submitted.** To complete your application you must do the following:

Information

1. Review entries before submitting Unemployment Benefit Application

Review your entries before submitting this claim by selecting the links below or scrolling down the screen. Ou need to change your entries select the **Modify** button to go back to the appropriate section of the claim. Enter your social security number to verify your identity.

Example 2 in the screen section of the claim. It is a confirmation page.

Information

and Submit

view and Edit Contents

o review each section of your claim click on the section header links below or scroll down the screen:

- Initial Questions
- · General Information
- Employment Information
- · Eligibility Questions

The following is a summary of your entries during this Unemployment Benefit Application process:

Initial Questions

Benefit Claim Effective Date:

Claim

Submitted

Sunday, March 26, 2017

What are your gross earnings for the week ending Saturday, March 25, 2017:

How many hours do you typically work during a week:

40

Review Initial Questions



Review and Edit Contents

To review each section of your claim click on the section header links below or scroll down the screen:

- Initial Questions
- · General Information
- Employment Information
- Eligibility Questions

1. Review **Initial Questions and** modify only if incorrect

The following is a summary of your entries during this Unemployment Renefit Application process:

The following is a summary of your entires during this one	mpio,	ymic	/I I I	DC	HOIIL /	hh	iica	uon	proce	,55.
Initial Questions										
	_		~ .			4 *	_		_	

Sunday, March 26, 2017 Benefit Claim Effective Date:

What are your gross earnings for the week ending Saturday, March 25, 2017:

How many hours do you typically work during a week: 40

How many hours did you work during the week of Sunday, March 26, 2017 through

Saturday, April 1, 2017:

Are you unemployed as a direct result of a disaster: No

Employed in Massachusetts (excluding military and federal civilian employment): Yes

Employed in state other than Massachusetts (excluding military and federal civilian

No employment):

Employed by the Military in Active Duty: No

Employed as a Civilian Federal Employee: No

Since 3/27/2016 have you applied for unemployment benefits from a state other than

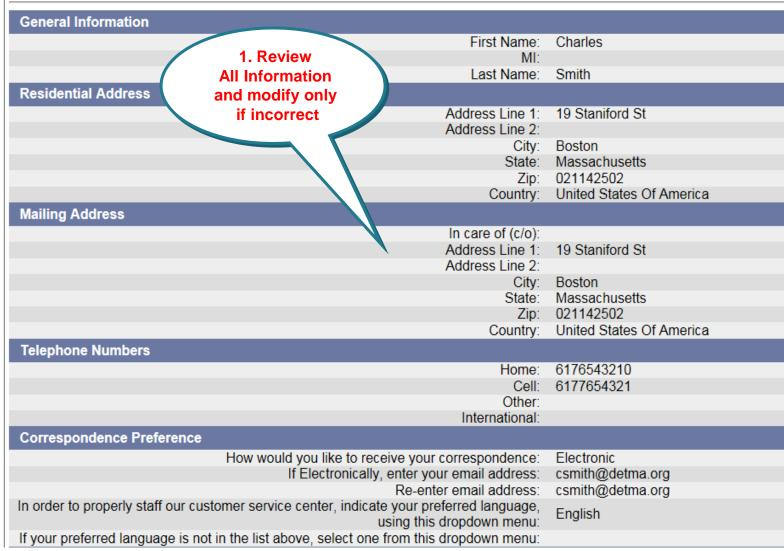
No Massachusetts:

Enter the ZIP code of your home address: 021142502

Modify

Review Information





Review Information



1. Review
All
Information
and modify
only
if incorrect

Personal Information	
Are you a military veteran:	No
Ethnic Heritage:	Not Hispanic or Latino
Race:	White
Select your highest level of education completed:	Master's Degree
Do you have a disability:	No
Are you a U.S. citizen?	Yes
Are you required by a court or other enforcement agency to pay child support in Massachusetts:	No
In a state other than Massachusetts:	No
Do you have qualified dependents:	No
Work Information	
Are you a union member who is currently seeking work exclusively through a union hiring hall or business agent:	No
Is your employment seasonal:	No
Do you have a definite recall date:	No
If yes, what is your recall date:	-None-
Select your primary occupation:	Bus Drivers, School or Special
Years of Work:	10
Are you customarily laid off and do you later return to work with the same or different employer in your industry and/or your occupation?	No
Payment Options	
Tax withholding preference:	Both Federal income tax at the rate of 10% and Massachusetts state income tax at the rate of 5.1%
I would like my benefits paid by:	Debit Card
Modify	

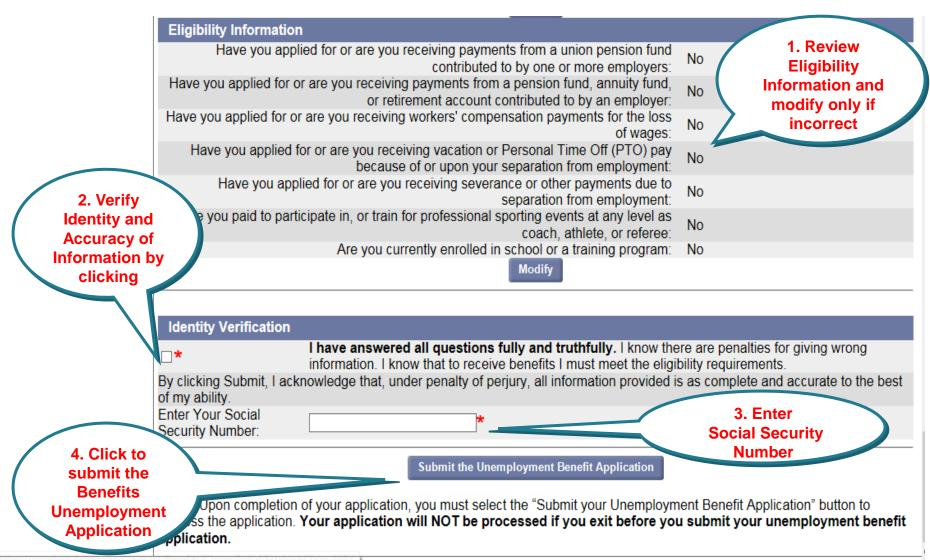
Review Employment Information



I		
Massachusetts Employment Inf	ormation	
	MA Employer Legal Name:	FIRST STUDENT MANAGEMENT LLC
	MA Employer Doing Business As (DBA) Name:	FIRST STUDENT MANAGEMENT LLC
1. Review all Employment Information and modify only if incorrect	Employer Legal Address:	600 Vine St Suite 1400 Cincinnati Ohio 45202-2400 8002076926 115
	Employer Physical Address:	68 Industrial Blvd Ste 6 Hanson Massachusetts 023411547 7814474445
	Physical location Where Work Was Performed: Employment Start Date:	Saturday, January 2, 2010
	Employment End Date:	Friday, March 24, 2017
Have you had multiple periods of E	Employment with this Employer since Friday, January 1, 2016:	Yes
	Are you considered working on call for this Employer:	No
	Did you work full time for this Employer:	Yes
	er of a corporation or a shareholder of this company:	No
	in a partnership, or do you work for a family member ble-proprietorship and/or partnership at this company:	No
	Are you a school employee:	No
	1. Are you paid by the city or town:	
	Are you paid by a private employer:	I amage. Varia annular manark anada da da
	Reason for separation from this Employer:	Layoff: Your employment ended due to: lack of work; temporary layoff; your position being eliminated; employer's business closed.
	Most Recent Employment Begin Date:	Monday, February 27, 2017
	Most Recent Employment End Date: Occupation with this employer:	Friday, March 24, 2017 Bus Drivers, School or Special

Review Information and Verify Identity





Your Claim Has Been Sent for Processing



Print this page for your records. Print Page

Your claim has been sent for processing.

Your next steps:

- ✔ Request benefits each week Sunday through Saturday between 6:00am and 10:00pm (EST) by:
 - Visiting www.mass.gov/dua and logging into your UI Online Account or,
 - Calling DUA Telecert at 617-626-6338
- ✔ Check your UI Online account frequently. Log in and go to My Home Page to see important messages, check the status of your claim, and update your information.

Your Responsibility:

- *
- Learn about TOP the <u>Training Opportunities Program</u> that pays benefits when you attend full-time, approved training.
- Read your <u>Claimant Guide</u>. It explains how to manage your claim, get help with your job search, and handle problems or questions.
- C
- Go to a One-Stop Career Center to get help with your job search. There are Centers in all major cities and many branch offices across our state.
- Q
- Sign up with JobQuest. It's a website that connects job seekers with employers.

Click button and Go To My Home Page to view Claimant Information To sign up for Direct Deposit, log in to your account or call 617-626-6800, option 3 from the main menu.

My Home Page





Click Logoff when exiting the **UI Online System**

Print Preview

Change Password Logoff

My Home Page

My Inbox

View and Maintain Account Information Estimate Future Benefits View And Request 1099G View UI Records Request TOP Application

Welcome, Smith, Charles Show Profile Details

Need Help? ▼

Claimant ID: 10572984

You have no recent payments

Benefits Overview



Your application for unemployment benefits has been received and your employer(s) are being contacted for wage and separation information. You will receive a determination in the mail or a notification by email when your application is processed. It is your

responsibility to come back each week and request benefits.

If your claim is approved you will only be paid for weeks that you have requested and for which you are found eligible. Learn more about the UI Claims Process and review important information about requesting weekly unemployment benefits.

You may submit your next benefit request beginning Sunday 04/02/2017 through Saturday 04/08/2017.

Claim Information

Benefit Year: 3/26/2017 - 3/24/2018

When do I request payment for Benefits?

View Weeks Claimed

Last Requested Week: None

Payments Overview ②

Recent Payments There were no payments made in the last 90 days.

View Payment History

Payment Preferences Federal Tax Withholding: 10.00%

State Tax Withholding: 5.10% Manage Payment and Tax Options

Payment Method: Debit card